

immediate

June 1, 2018

Contents

Diffusion Pseudo Time (DPT) is a pseudo time metric based on the transition probability of a diffusion process Haghverdi et al. (2016).

destiny supports DPT in addition to its primary function of creating DiffusionMaps from data.

DPT is in practice independent of Diffusion Maps:

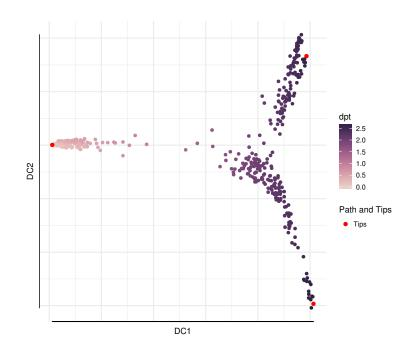


However in order not to overcomplicate things, in *destiny*, you have to create DPT objects from DiffusionMap objects.

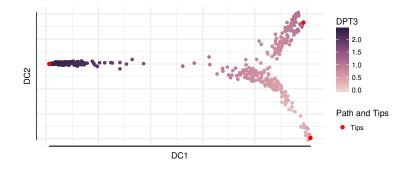
(If you really only need the DPT, skip Diffusion Component creation by specifying n_eigs = 0)

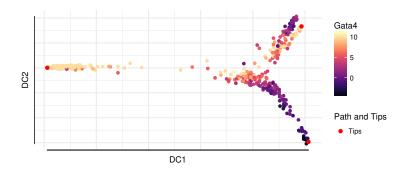
The resulting object of a call like this will have three automatically chosen tip cells. Plotting without parameters results in the DPT of the first root cell:

```
In [5]: plot(dpt)
```

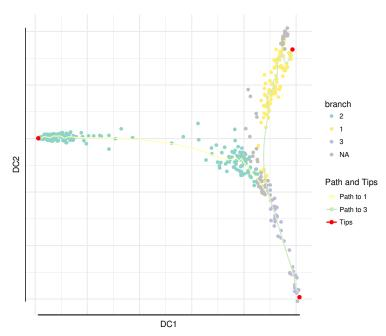


Other possibilities include the DPT from the other tips or everything supported by plot.DiffusionMap:





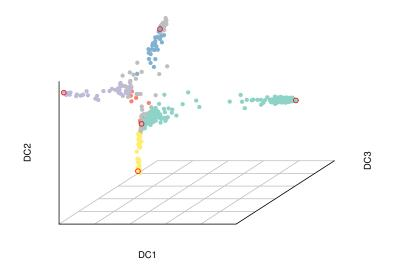
The DPT object also contains a clustering based on the tip cells and DPT, and you can specify where to draw paths from and to:



```
In [9]: plot(dpt, root = 2, paths_to = c(1,3), col_by = 'branch')
```

You can further divide branches. First simply plot branch colors like we did above, then identify the number of the branch you intend to plot, and then specify it in a subsequent plot call. In order to see the new branches best, we specify a dcs argument that visually spreads out out all four branches.

In [10]: plot(dpt, col_by = 'branch', divide = 3, dcs = c(-1,-3,2), pch = 20)



References

Haghverdi, L., M. Büttner, F. A. Wolf, F. Buettner, and F. J. Theis 2016. Diffusion pseudotime robustly reconstructs lineage branching. *Nature Methods*.